
MONTHLY FINANCIALS

AUGUST 2024

Kim Beckley, Treasurer

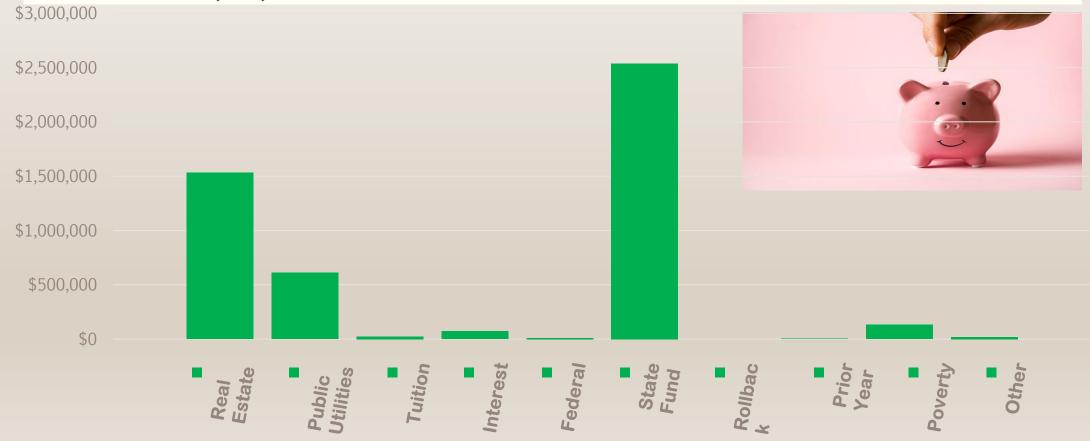


GENERAL FUND REVENUES

Fiscal Year 2025 (2 months) total revenues are higher than budgeted: 21.63% (17%)

2nd half property taxes received, still waiting on Rollback and Homestead; skews revenue %

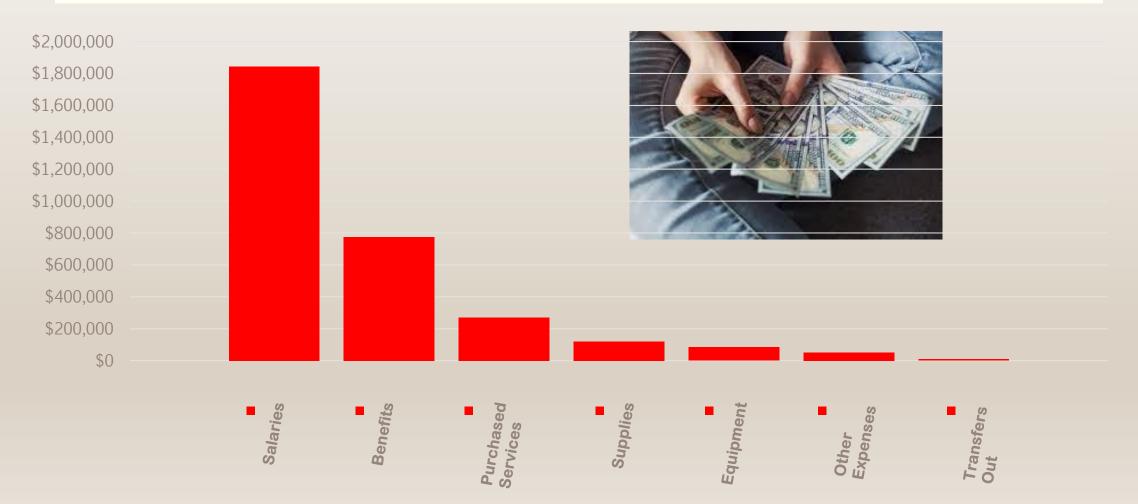
FY25 Interest \$73,615; Star Ohio 5.42%




GENERAL FUND EXPENDITURES

Fiscal Year 2025 (2 months) total expenditures are lower than budgeted: 13.41% (17%)

83.0% of expenditures related to Salaries and Benefits; Supplies & Capital Outlay over budget



General Fund Fiscal Year 2025



Total Revenues \$4,935,813

Total Expenses \$3,154,828

August Surplus/Deficit \$1,623,199

FY25 Surplus/Deficit \$1,780,985

> True Days Cash 144.65 days

ESSER Funds – August Activity

ESSER III Expenditures:

- **\$11,644.29**
- Outstanding purchase order \$6,626.22
 - Zoom licenses, (2) Viewsonic boards
- ■Balance in ESSER III \$0.00

STATE/FEDERAL PROGRAMS

Program	July/August Expenditures (waiting for reimbursement)		
Early Childhood Education	\$ 8,563.53		
ESSER III	\$ 11,644.29		
IDEA-B Special Education FY24	\$ 19,777.36		
IDEA-B Special Education FY25	\$ 26,043.91		
Title I FY24	\$ 25,649.68		
Title I FY25	\$ 23,771.88		
Stronger Connections	\$ 4,279.66		
Title IV FY25	\$ 4,120.34		

STATE/FEDERAL PROGRAMS

Program	July Expenditures (waiting for reimbursement)		
Title II FY25	\$ 36,209.70		
Title V-B FY25	\$ 42,710.55		
Total Reimbursements for July & August	\$202,770.90		
National School Lunch Program for August	\$ 29,477.83		

Fund Balances as of 8/31/2024

General Fund (Fund 001)		\$ 9,320,377.49	
Special Revenue Fund (all other funds)		181,135.24	
Debt Service Fund (Fund 002)		27,477.24	
Permanent Improvement (Fund 003)		752,443.26	
Capital Projects Fund (004 – Bond)		9,675.40	
Enterprise Fund (Fund 006 & 009)	\$	(84,567.77)	
Trust & Agency Fund (Fund 007 & 200)		61,679.57	
Fund Balances	\$1	0,268,220.43	